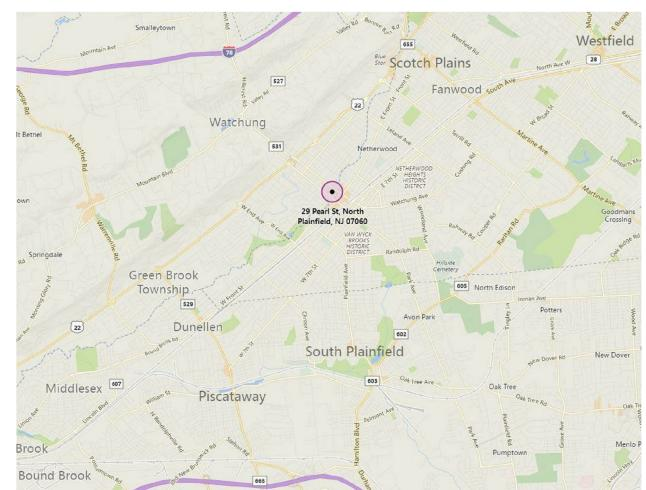
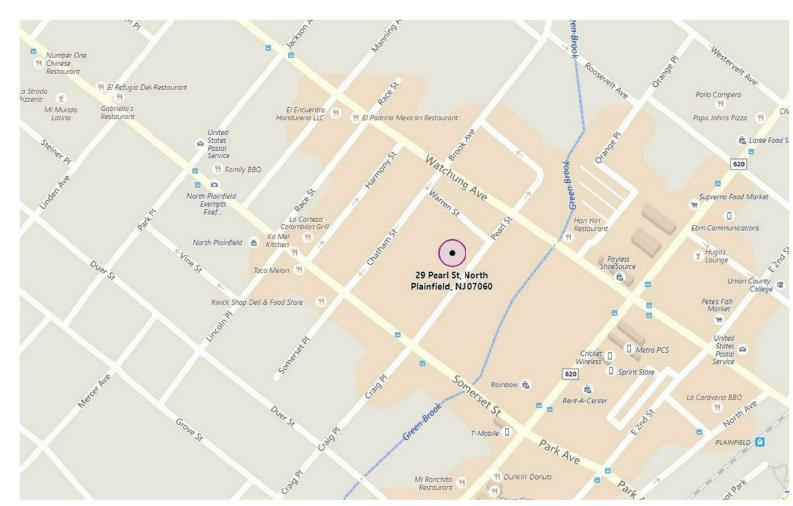
PROPOSED 3-STORY MIXED-USE BUILDING OWNER - DR. OMOBOLA OJI

29 PEARL STREET, NORTH PLAINFIELD, NEW JERSEY RE-ISSUE FOR APPROVAL - 07/08/2021






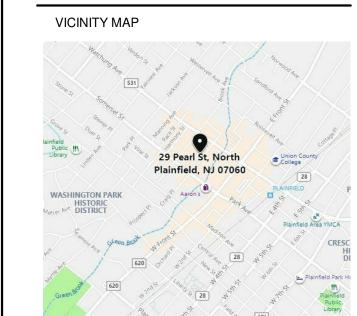
PERSPECTIVE VIEW FROM ROAD





LOCATION MAP










Studio b IIc 144 FRESH PONDS ROAD EAST BRUNSWICK, NJ 08816 732.713.2627

THE COPYING AND/OR MODIFICATION OF THIS DOCUMENT OR ANY PORTION THEREOF WITHOUT THE WRITTEN PERMISSION OF STUDIO B, PC. IS PROHIBITED. UNLESS THESE DRAWINGS ARE SPECIFICALLY DESIGNATED AS "CONSTR HESE DRAWINGS SHALL NOT BE USED FOR CONSTRUCTION OR IMPROVEMENT COPYRIGHT 2021 STUDIO B ARCHITECTURE - ALL RIGHTS RESERVE

Robert Blakeman



DR. OMOBOLA OJI

PROJECT

PROPOSED 3-STORY **MIXED-USE BUILDING**

LOT 20, BLOCK 85, 29 PEARL STREET, NORTH PLAINFIELD, NEW JERSEY

SHEET NAME

COVER SHEET

JOB NO.: 2020.005

GENERAL NOTES

- 1. THE WORK SHALL CONFORM TO THE APPLICABLE BUILDING CODE AND OTHER ORDINANCES, CODES AND REGULATIONS LISTED IN THE SPECIFICATIONS OR ON THE DRAWINGS, AND REQUIRED BY LOCAL BUILDING AUTHORITIES. THE GOVERNING CODES, RULES AND REGULATIONS ARE COLLECTIVELY REFERRED TO AS "THE CODE". THE CONTRACTOR SHALL REPORT ANY INCONSISTENCIES, CONFLICTS OR OMISSIONS DISCOVERED TO THE ARCHITECT FOR INTREPRETATION PRIOR TO PERFORMING THE WORK.
- 2. THE GENERAL CONTRACTOR SHALL BE RESPONSIBLE FOR THE SUB-CONTRACTORS' RECEIPT OF COMPLETE SETS OF THESE DOCUMENTS, AS WELL AS ALL FUTURE ADDENDA, BULLETINS, FIELD DIRECTIVES AND CHANGE ORDERS.
- 3. THE CONTRACTOR SHALL COORDINATE WITH THE BUILDING MANAGEMENT THE STORAGE OF MATERIALS AND SHALL PROVIDE PROTECTION AS NECESSARY TO PREVENT VANDALISM AND LOSS OF MATERIALS BY THEFT OR DAMAGE SUSTAINED DUE TO EXPOSURE TO INAPPROPRIATE ENVIRONMENTAL CONDITIONS AND WILL REPAIR & REPLACE DAMAGE OR LOSSES AT THE CONTRACTORS' EXPENSE WITHOUT CHARGE TO THE OWNER.
- 4. THE CONTRACTOR SHALL ASSUME SOLE AND COMPLETE RESPONSIBILITY FOR JOB SITE CONDITIONS DURING THE COURSE OF CONSTRUCTION OF THIS PROJECT INCLUDING SAFETY OF ALL PERSONS AND PROPERTY. THIS REQUIREMENT SHALL APPLY CONTINUOUSLY AND NOT BE LIMITED TO NORMAL WORKING HOURS. THE CONTRACTOR SHALL PROVIDE PUBLIC PROTECTION, AS NECESSARY AND REQUIRED BY GOVERNING AGENCIES HAVING JURISDICTION, UNTIL CLIENT ACCEPTANCE OF THE PREMISES.
- 5. THE GENERAL CONTRACTOR IS SOLELY RESPONSIBLE FOR THE PROVISION AND MAINTENANCE OF ALL BRACING, SHORING, ENCLOSURES, BARRIERS OR SCAFFOLDING REQUIRED TO PROVIDE A SAFE MORKING ENVIRONMENT AS DICTATED BY SITE CONDITIONS AND THE PROGRESS OF MORK.
- 6. THE CONTRACTOR SHALL INDEMNIFY AND SAVE HARMLESS THE LANDLORD, THE TENANT, AND ARCHITECT AGAINST ANY AND ALL CLAIMS AND DEMANDS FOR THE DAMAGE TO THE PROPERTY OF ANY PERSON, FIRM OR INDIVIDUAL OR FOR PERSONAL INJURIES (INCLUDING DEATH) ARISING OUT OF, OR SUFFERED WHILE ENGAGED IN, OR CAUSED, IN WHOLE OR PART, BY THE EXECUTION OF THE WORK; THE CONTRACTOR SHALL WELL AND TRULY DEFEND THE LANDLORD, TENANT AND ARCHITECT SHALL PAY ALL MONIES AWARDED FOR SUCH DAMAGES OR INJURIES (INCLUDING DEATH), ALL COSTS INCLUDING ATTORNEY'S FEES SUSTAINED, AND SHALL OBTAIN A FULL ACQUAINTANCE AND RELEASE IN FAVOR OF THE LANDLORD, TENANT AND ARCHITECT, UNLESS SUCH LIABILITY RESULTS SOLELY FROM THE NEGLIGENCE OF THE LANDLORD, TENANT, ARCHITECT, ITS AGENTS OR EMPLOYEES.
- THE ARCHITECT SHALL NOT BE HELD RESPONSIBLE FOR THE PERFORMANCE OF ANY WORK, NOR FOR THE MEANS AND METHODS OF CONSTRUCTION CHOSEN BY THE CONTRACTOR OR ANY SUB-CONTRACTORS, NOR SHALL THE ARCHITECT GUARANTEE THE PERFORMANCE OF THEIR CONTRACTS.
- 8. THE CONTRACTOR SHALL PERFORM DAILY CLEANING OF THE JOB SITE DURING THE CONSTRUCTION PERIOD AND SHALL PROTECT FINISHED WORK FROM DAMAGE. IMMEDIATELY PRIOR TO TENANT OCCUPANCY, THE CONTRACTOR SHALL PERFORM FINAL CLEANING OF THE WORK AREA INCLUDING BUT NOT LIMITED TO, WET WIPING OF FURNITURE AND CASEWORK, TILES, WASHING AND WAXING OF VCT FLOORING AND THE VACUUMING OF CARPET. ALL CLELANING SHALL BE IN ACCORDANCE WITH MANUFACTURERS' RECOMMENDATIONS.
- 9. THE CONTRACTOR IS RESPONSIBLE FOR COORDINATING THE WORK OF ALL SUB-CONTRACTORS AND SHALL PERFORM SUCH MISCELLANEOUS WORK AS MAY BE NECESSARY FOR THEM TO COMPLETE THEIR WORK. IT IS EXPECTED THAT THE CONTRACTOR SHALL ALSO CLOSELY COORDINATE THE WORK WITH THAT OF ALL OTHER VENDORS RETAINED BY THE CLIENT TO ASSURE THAT ALL SCHEDULES ARE MET AND THAT WORK PROCEEDS WITHOUT DELAY.
- 10. BIDDERS, BEFORE SUBMITTING PROPOSALS, SHALL VISIT AND CAREFULLY EXAMINE THE AREA AFFECTED BY THE WORK TO FAMILIARIZE THEMSELVES WITH THE EXISTING CONDITIONS AND THE DIFFICULTIES THAT WILL AFFECT THE EXECUTION OF THE WORK. SUBMISSION OF A PROPOSAL WILL BE CONSTRUED AS EVIDENCE THAT SUCH AN EXAMINATION HAS BEEN MADE, AND LATER CLAIMS WILL NOT BE RECOGNIZED FOR EXTRA LABOR, EQUIPMENT, OR MATERIALS, REQUIRED BECAUSE OF DIFFICULTIES ENCOUNTERED WHICH COULD HAVE BEEN REASONABLE FORESEEN HAD SUCH AN EXAMINATION BE MADE. THE GENERAL CONTRACTOR SHALL VERIFY ALL CONDITIONS AND DIMENSIONS ON THE JOB SITE AND REPORT ANY AND ALL DISCREPANCIES AND/OR UNUSUAL CONDITIONS TO THE ARCHITECT PRIOR TO FINALIZING BIDS OR COMMENCEMENT OF ANY CONSTRUCTION.
- 11. THE GENERAL CONTRACTOR SHALL MAKE KNOWN ANY AND LIMITATION, EXCLUSIONS, OR MODIFICATIONS TO THE PROJECT DURING THE BID SELECTIONS PERIOD. ANY AND ALL LIMITATIONS, EXCLUSIONS, OR MODIFICATIONS NOT ITEMIZED IN THE BID PROPOSAL DOCUMENTS ARE PRESUMED "INCLUDED", IN WHICH CASE NO ADDITIONAL MONIES WILL BE ALLOCATED FOR THIS WORK.
- 12. ALL COSTS FOR INSPECTIONS AND/OR TESTS SHALL BE THE RESPONSIBILITY OF THE CONTRACTOR, U.N.O.
- 13. THE CONTRACTOR SHALL MAKE ALL ARRANGEMENTS, MAINTAIN AND PAY ALL COSTS FOR TEMPORARY WATER, PLUMBING, POWER, LIGHTING HEATING OR VENTILATION REQUIRED TO PROPERLY CONDUCT THE WORK.
- 14. DO NOT SCALE THESE DRAWINGS; WRITTEN DIMENSIONS SHALL GOVERN SHOULD ANY DIMENSIONAL DISCREPANCIES BE ENCOUNTERED, CLARIFICATIONS SHALL BE OBTAINED FROM THE OFFICE OF THE ARCHITECT.
- 15. LARGE SCALE DETAILS SHALL GOVERN OVER SMALLER SCALE PLANS AND ELEVATIONS.
- 16. INSTALL ALL EQUIPMENT AND MATERIALS PER MANUFACTURERS' RECOMMENDATIONS. ANY DIFFICULTIES ARE TO BE REPORTED TO THE ARCHITECT IMMEDIATELY.
- 17. THE CONTRACTOR AND SUBCONTRACTOR SHALL WARRANTY ALL WORK PERFORMED BY HIM DIRECTLY FOR A MINIMUM PERIOD OF ONE [2] YEAR AS SPECIFIED IN THE CONSTRUCTION CONTRACT. ALL DEFECTS OCCURRING IN THE GUARANTEED PERIOD SHALL BE CORRECTED AT NO ADDITIONAL COST.
- 18. THE CLIENT, ARCHITECT, CONSULTANTS AND ALL INSPECTORS FROM PERTINENT AGENCIES SHALL BE PERMITTED ACCESS TO THE JOB SIT AT ALL TIMES DURING NORMAL WORKING HOURS.
- 19. THE CONTRACTOR SHALL PROVIDE ALL LABOR, MATERIALS, AND EQUIPMENT NECESSARY TO EXECUTE ALL WORK, EXCEPT WHERE NOTED AS NOT IN CONTRACT [N.I.C].
- 20. MINOR DETAILS NOT SHOWN OR SPECIFIED, BUT NECESSARY FOR PROPER CONSTRUCTION OF ANY PART OF THE WORK, SHALL BE INCLUDED AS IF THEY WERE INDICATED IN THE DRAWINGS, UNLESS OTHERWISE AGREED UPON.
- 21. WHERE THE CONTRACT, CONSTRUCTION NOTES OR DRAWINGS CALL FOR ANY WORK OF A MORE STRINGENT NATURE THAN THAT REQUIRED BY THE BUILDING CODE, OR ANY OTHER ENTITY HAVING JURISDICTION OVER THE WORK, THE WORK OF THE MORE STRINGENT NATURE CALLED SHALL BE FURNISHED IN ALL CASES.
- 22. DETAILS ARE INTENDED TO SHOW THE INTENT OF THE DESIGN. MINOR MODIFICATIONS MAY BE REQUIRED TO SUIT FIELD CONDITIONS. REQUIRED MODIFICATIONS SHALL BE INCLUDED AS PART OF THE WORK.
- 23. ALL WORK SHALL BE EXCUTED IN A WORKMANLIKE MANNER BY MECHANICS AND TRADEPERSONS SKILLED IN THEIR RESPECTIVE TRADES AND IN ACCORDANCE WITH THE BEST TRADE PRACTICES.
- 24. SUBSTITUTION OF ALL EQUALS SHALL BE ONLY AS APPROVED BY THE ARCHITECT. WHERE THE TERM "OR EQUAL" IS USED THE ARCHITECT SHALL BE THE SOLE JUDGE OF EQUALITY BASED UPON THE INFORMATION FURNISHED BY THE CONTRACTOR. SUBSTITUTIONS MUST BE ACCEPTED INWRITING BEFORE THEY MAY BE USED.
- A MATERIAL, METHOD ATTACHMENT, REVISED A CONSTRUCTION DETAIL, OR IN ANY WAY ALTERS THE WORK SUCH THAT IT NO LONGER CONFORMS TO THESE DOCUMENTS, WITHOUT THE WRITTEN ACCEPTANCE OF THE ARCHITECT, SUCH ACTION WILL RELIEVE THE ARCHITECT OF ANY RESPONSIBILITY OR LIABILITY INCLUDING, BUT NOT LIMITED TO, AESTHETIC CONSEQUENCES, SUBSEQUENT FAILURE[S] AND PERSONAL OR PERTY DAME ATTRIBUTABLE TO THIS CHANGE. REVIEW OF A SPECIFIC ITEM SHALL NOT INCLUDED REVIEW OF AN ASSEMBLY OF WHICH THE ITEM IS A COMPONENT.

25. THE CONTRACTOR SHALL PREPARE SUBMITTALS FOR REVIEW BY THE ARCHITECT, FOR ALL MATERIALS AND EQUIPMENT SPECIFIED. IF THE CONTRACTOR, OR OWNER, OR THE OWNER'S REPRESENTATIVE SUBSTITUTES

- 26. SUBMITTALS THAT CONTAIN EXCESSIVE ERRORS OR ARE INCOMPLETE OR INADEQUATE MAY BE RETURNED WITHOUT ACTION. COSTS INCURRED FOR THE RESULTANT DELAYS WILL BE THE RESPONSIBILITY OF THE CONTRACTOR.
- 27. REVIEW OF SUBMITTALS SHALL NOT RELIEVE THE CONTRACTOR OF OBLIGATIONS OR RESPONSIBILITIES FOR DEVIATIONS FROM THE REQUIREMENTS OF THESE CONTRACT DOCUMENTS, UNLESS THE ARCHITECT IS NOTIFIED AND SPECICALLY APPROVES OF, THE DEVIATIONS AT THE TIME OF SUBMISSION.
- 28. REVIEW OF SUBMITTALS SHALL NOT RELIEVE THE CONTRACTOR'S OBLIGATION FOR COORDINATION NOR WAIVE RESPONSIBILITY FOR ERRORS AND OMISSIONS IN THE SUBMITTALS, INCLUDED "FIELD MEASURE".
- 29. THE PRESENCE OF A REPRESENTATIVE OF THE ARCHITECT ON THE JOB SITE DOES NOT IMPLY CONCURRENCE WITH OR THE APPROVAL OF ANY WORK. THE CONTRACTOR SHALL CALL TO THE ATTENTION OF THE ARCHITECT, IN WRITING, ALL SPECIFIC ITEMS FOR WHICH ARCHITECT'S REVIEW IS REQUIRED.
- 30. UPON SUBSTANTIAL COMPLETION OF WORK THE CONTRACTOR SHALL PREPARE A "PUNCHLIST" OF CORRECTIONS AND UNSATISFACTORY AND/OR INCOMPLETE WORK FOR REVIEW BY THE ARCHITECT.
- 31. THE CONTRACTOR SHALL MAINTAIN AT THE SITE, ONE RECORD OR COPY OF ALL DRAWINGS, PERMITS, SUBMITTALS AND SAMPLES ON WHICH TO RECORD ALL CHANGES DURING CONSTRUCTION, ACCESS TO THESE SHALL BE PROVIDED FOR THE USE OF ALL TRADES, CLIENT REPRESENTATIVES AND THE ARCHITECT, DURING ALL PHASES OF CONSTRUCTION.
- 32. PRIOR TO THE COMPLETION OF THE WORK, THE CONTRACTOR SHALL ASSEMBLE AND FURNISH THE CLIENT A COMPLETE SET OF MANUFACTURERS' CATALOG, OPERATING INSTRUCTIONS, START-UP CHECK LIST, MAINTENANCE INSTRUCTIONS AND SIMILAR DATA, AS WELL AS GUARANTEE[S] FOR ALL EQUIPMENT AND OPERABLE DEVICES FURNISHED OR INSTALLED BY THE CONTRACTOR UNDER THIS CONTRACT, AND SHALL ORIENT AND INSTRUCT THE PERSONNEL DESIGNATED BY THE CLIENT IN THE OPERATION OF ALL SUCH EQUIPMENT.

DRAWING LIST

Sheet Number	Sheet Name	01/15/21 ISSUE FOR APPROVAL	07/08/21 REISSUE FOR APPROVAL						
GN1.0	COVER SHEET	X	X						
GN1.1	GENERAL NOTES, ABBREVIATIONS & DRAWING LIST	X	X						
GN1.2	ADA DIAGRAMS	X	X						
GN1.3	3D VIEW	X	X						
A0.01	ARCHITECTURAL SITE PLAN & CODE DATA	X	X						
A1.01	FIRST FLOOR PLAN	X	X						
A1.02	SECOND FLOOR PLAN	X	X						

FL, FLR

FLOOR

ARCHITECTURAL DRAWING LIST

ABBREVIATIONS

AND

A/C

ACT

AD

AFF

ADJ

ALT

ALUM

ARCH

BLDG

BLK'G

BLK

BM

BOT

CLR

CMU

CONC

CONST

CONT

CORR

APPROX.

A1.03

A1.04

A2.01

THIRD FLOOR PLAN

NORTH & SOUTH ELEVATIONS

DEMOLITION

EAST & WEST ELEVATIONS

ROOF PLAN

DEMO

	AT	DES	DESIGN	FLUOR	FLUORESCENT	INCL	INCLUDE, INCLUDED	NIC	NOT IN CONTRACT	REIN	REINFORCED	U
	ANCHOR BOLT	DET	DETAIL	FND	FOUNDATION	INFO	INFORMATION	NTS	NOT TO SCALE	REM	REMOVED	U
	AIR CONDITIONING	DF	DRINKING FOUNTAIN	FO	FLOOR OPENING	INSUL	INSULATE, INSULATION	NO, #	NUMBER	REQ('D)	REQUIRE(D)	\
	ACOUSTICAL CEILING TILE	DIAG	DIAGONAL	F/O	FACE OF	INT	INTERIOR			RES	RESILIENT	٧
	AREA DRAIN	DIAM	DIAMETER	FOB	FACE OF BLOCK	INV	INVERT	OA	OVERALL	RM	ROOM	Υ \
	ABOVE FINISH FLOOR	DIFF	DIFFUSER	FPRF	FIREPROOF (ING)			00,0/0	ON CENTER	RO	ROUGH OPENING	Υ \
	ADJUSTABLE	DIM	DIMENSION	FT	FOOT OR FEET	JAN	JANITOR	OD	OUTSIDE DIAMETER	ROW	RIGHT OF WAY	Y
	ALTERNATE	DIST	DISTANCE	FTG	FOOTING	JC	JANITOR'S CLOSET	OFF	OFFICE	CAD	CARRIE	V
	ALUMINUM	DN	DOWN	FUT	FUTURE	JST	JOIST	OH	OVER-HANG	SAD	SADDLE SALDA TION FIRE	ľ
Κ.	APPROXIMATELY	DR	DOOR			JT	TAIOL	OPN'G	OPENING	SAFB	SOUND ATTENUATION FIRE	V
	ARCHITECT	DMG	DRAWING	GA	GAGE	KD	KNOCK DOWN	OPP	OPPOSITE		BLANKETS	V
				GALV	GALVANIZED	KO	KNOCK OUT	PART, PTN	PARTITION	5C	SOLID CORE	V
	BOARD	Ε.	EAST	GC	GENERAL CONTRACTOR	KP	KICK PLATE	PL .	PLATE	SCHED	SCHEDULE	V
	BUILDING	EA	EACH	GL	GLASS			PLAM	PLASTIC LAMINATE	SECT	SECTION	V
	BLOCK	EL	ELEVATION	GND	GROUND	L	LENGTH	PLAS	PLASTIC	SERV	SERVICE	V
	BLOCKING	ELEC	ELECTRIC (AL)	GR	GRADE	LAM	LAMINATE	PLYMD	PLYWOOD	SHT	SHEET	V
	BEAM	ELEV	ELEVATOR	GMB	GYPSUM WALL BOARD	LAV	LAVATORY	PNL	PANEL	SIM	SIMILAR	
	BOTTOM	EMERG	EMERGENCY	GYP	GYPSUM	LDR	LEADER	PR	PAIR	SPEC	SPECIFICATION	
	CENTERLINE	EP	ELECTRICAL PANEL	ш	111611	LP	LOW POINT	PREFAB	PREFABRICATED	5Q	SQUARE	
	CAST IRON	EQ	EQUAL	H	HIGH	LT	LIGHT	PROV	PROVIDE	ST	STREET	
	CONTROL JOINT	EXIST, EX'G	EXISTING	HB	HOSE BIB	LTL	LINTEL	PSF	PER SQUARE FOOT	STD	STANDARD, STUD	
	CEILING	EXP	EXPANSION	HC, HCAP	HANDICAPPED		TEDIAL	PSI	PER SQUARE INCH	STL	STEEL	
	CLEAR	EXT	EXTERIOR	HDR	HEADER	MAT	MATERIAL	P.T.	PRESSURE TREATED	STRUCT	STRUCTURAL	
	CONCRETE MASONRY UNIT	FAST	FASTENER	HDW	HARDWARE	MAX	MAXIMUM	PT	PAINT, PAINTED	SUSP CLG	SUSPENDED CEILING	
	CLEAN OUT	FD	FLOOR DRAIN	HGT, HT	HEIGHT	ME	MECHANICAL ENGINEER	PTD	PAPER TOWEL DISPENSER	Т	TREAD	
	COLUMN	FE	FIRE EXTINGUISHER	HM	HALLOW METAL	MECH	MECHANICAL			T&G	TONGUE AND GROOVE	
	CONCRETE	FEC	FIRE EXTINGUISHER CABINET	HORIZ	HORIZONTAL	MEMB	MEMBRANE	QT	QUARRY TILE	TB	TOWEL BAR	
	CONSTRUCTION	FF	FINISHED FLOOR	'HP	HIGH POINT	MFR	MANUFACTURER	_		TEL	TELEPHONE	
	CONTINUOUS OR CONTINUE		FIXED GLASS	HR	HOUR	MIN	MINIMUM	R	RISER	TH	THICK	
	CORRIDOR	FHC	FIRE HOSE CABINET	HVAC	HEATING/VENTALATION/	MISC	MESCELLANEOUS	RAD	RADIUS	THRU	THROUGH	
	CERAMIC TILE	FIN	FINISH	LUAIS	AIR CONDITIONING	MO	MASONRY OPENING	RCP	REINFORCED CONCRETE PIPE	TO, T/O	TOP OF	
		FIXT	FIXTURE	HMD	HARDWOOD	MTD	MOUNTED	RD	ROOF DRAIN	TO5	TOP OF SLAB	
			_	HMH	HOT WATER HEATER	MTL	METAL	REF	REFERENCE, REFER	TYP	TYPICAL	
										•	_	

Χ

Χ

Χ

Χ

Χ

INSIDE DIAMETER

INCLUDE INCLUDED

NORTH

NOT IN CONTRACT

REG

PEIN

REGISTER

PEINEOPCED

USE GROUP

VINYL BASE

VERTICAL

WATER CLOSET

MIRE GLASS

WATERPROOFING

WATER REPELLENT

MITH

MOOD

MINDOM MITHOUT

MEIGHT

VCT

VERT

YTR

UNDERWRITER'S LABORATORY
UNLESS OTHERWISE NOTED

VINYL COMPOSITE TILE

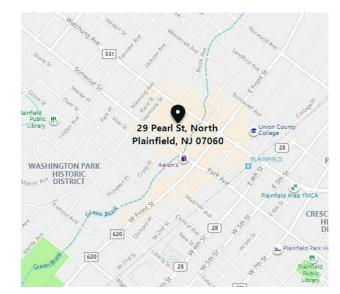
VENT THROUGH ROOF

REV./ ISSUE DATE

DESCRIPTION

01/15/21 ISSUE FOR APPROVAL 07/08/21 REISSUE FOR APPROVAL

VICINITY MAP







Studio b IIc

144 FRESH PONDS ROAD
EAST BRUNSWICK, NJ 08816
732.713.2627

ALL DIMENSIONS MUST BE VERIFIED BY THE CONTRACTOR. NOTIFY STUDIO B ARCHITECTURE OF ANY CONFLICTS, ERRORS, AMBIGUITIES OR DISCREPANCIES IN THE CONTRACT DRAWINGS OR SPECIFICATIONS BEFORE PROCEEDING WITH CONSTRUCTION.

ALL DIMENSIONS SHALL BE AS NOTED IN WORDS OR NUMBERS ON THE CONTRACT DRAWINGS. DO NOT SCALE THE DRAWINGS TO DETERMINE DIMENSIONS.

THESE CONTRACT DRAWINGS CONTAIN DATA INTENDED SPECIFICALLY FOR THE NOTED PROJECT AND CLIENT. THEY ARE NOT INTENDED FOR USE ON EXTENSIONS OF THIS PROJECT OR FOR REUSE ON ANY OTHER PROJECT.

THE COPYING AND/OR MODIFICATION OF THIS DOCUMENT OR ANY PORTION THEREOF WITHOUT THE WRITTEN PERMISSION OF STUDIO B, PC. IS PROHIBITED.

UNLESS THESE DRAWINGS ARE SPECIFICALLY DESIGNATED AS "CONSTRUCTION ISSUE", THESE DRAWINGS SHALL NOT BE USED FOR CONSTRUCTION OR IMPROVEMENTS DEPICTED HEREIN, CONTRACTORS SHALL NOTIFY THE DESIGN ENGINEER TO OBTAIN CONSTRUCTION DOCUMENTS.

COPYRIGHT 2021 STUDIO B ARCHITECTURE - ALL RIGHTS RESERVED.

Robert Blakeman
Registered Architect - New Jersey
Licence No. 07026

SIGNATUR

DR. OMOBOLA OJI

PROJECT

SHEET NAME

PROPOSED 3-STORY MIXED-USE BUILDING

PLAINFIELD, NEW JERSEY

LOT 20, BLOCK 85, 29 PEARL STREET, NORTH

GENERAL NOTES, ABBREVIATIONS &

DRAWING LIST

JOB NO.: 2020.005

DATE: 11/22/20

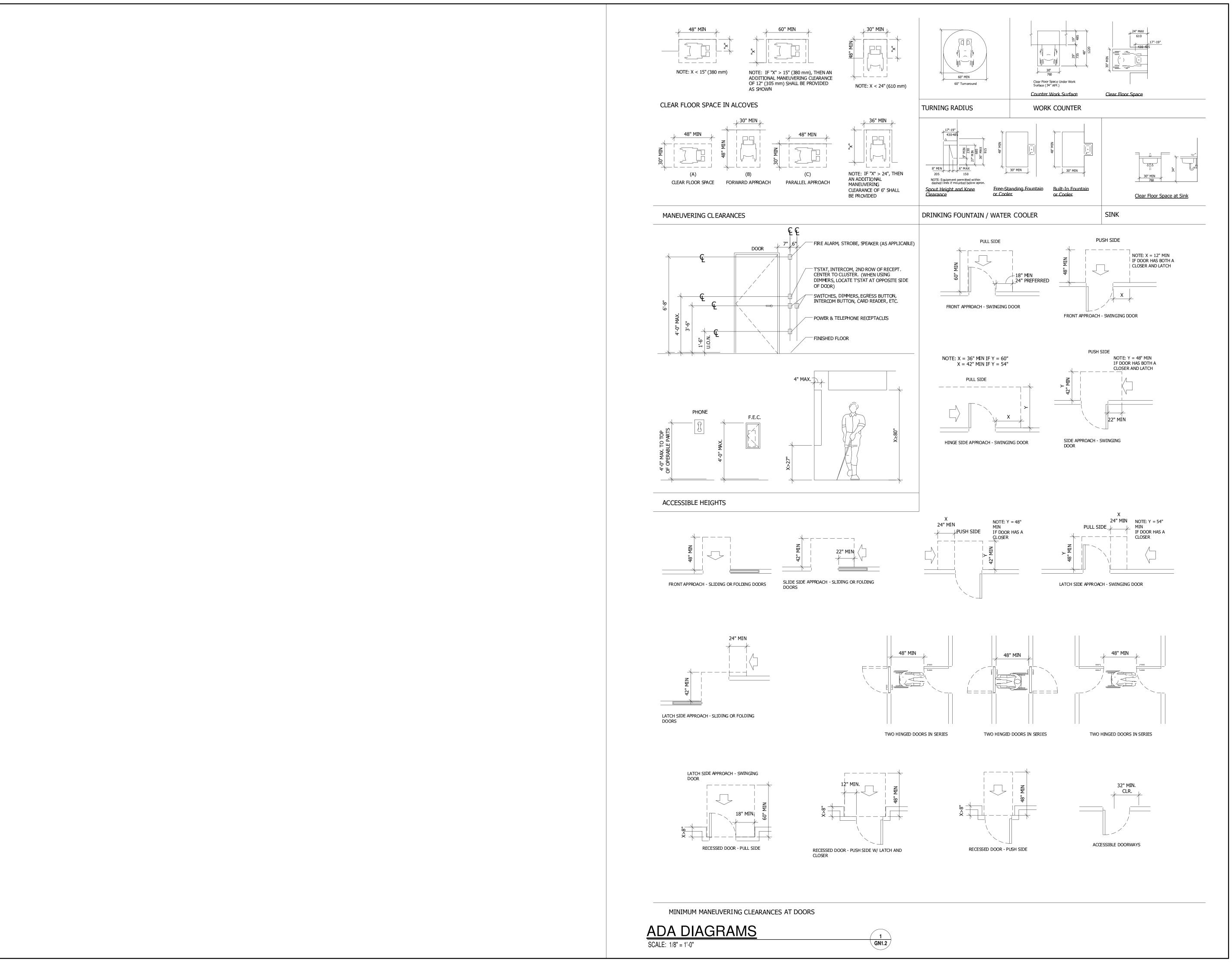
DRAWN: ARCH


CHECK: EY/RB

SCALE: As indicated

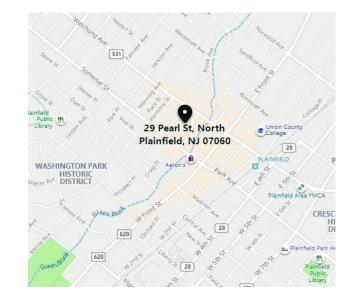
SHEET NO.

GN1.1





VICINITY MAP







144 FRESH PONDS ROAD EAST BRUNSWICK, NJ 08816 732.713.2627

ALL DIMENSIONS MUST BE VERIFIED BY THE CONTRACTOR. NOTIFY STUDIO B ARCHITECTURE OF ANY CONFLICTS, ERRORS, AMBIGUITIES OR DISCREPANCIES IN THE CONTRACT DRAWINGS OR SPECIFICATIONS BEFORE PROCEEDING WITH CONSTRUCTION.

ALL DIMENSIONS SHALL BE AS NOTED IN WORDS OR NUMBERS ON THE CONTRACT DRAWINGS. DO NOT SCALE THE DRAWINGS TO DETERMINE DIMENSIONS.


THESE CONTRACT DRAWINGS CONTAIN DATA INTENDED SPECIFICALLY FOR THE NOTED PROJECT AND CLIENT. THEY ARE NOT INTENDED FOR USE ON EXTENSIONS OF THIS PROJECT OR FOR REUSE ON ANY OTHER PROJECT.

THE COPYING AND/OR MODIFICATION OF THIS DOCUMENT OR ANY PORTION THEREOF WITHOUT THE WRITTEN PERMISSION OF STUDIO B, PC. IS PROHIBITED.

UNLESS THESE DRAWINGS ARE SPECIFICALLY DESIGNATED AS "CONSTRUCTION ISSUE", THESE DRAWINGS SHALL NOT BE USED FOR CONSTRUCTION OR IMPROVEMENTS DEPICTED HEREIN, CONTRACTORS SHALL NOTIFY THE DESIGN ENGINEER TO OBTAIN CONSTRUCTION DOCUMENTS.

COPYRIGHT 2021 STUDIO B ARCHITECTURE - ALL RIGHTS RESERVED.

Robert Blakeman
Registered Architect - New Jersey



CLIENT

DR. OMOBOLA OJI

PROJECT

PROPOSED 3-STORY MIXED-USE BUILDING

LOT 20, BLOCK 85, 29 PEARL STREET, NORTH PLAINFIELD, NEW JERSEY

SHEET NAME

ADA DIAGRAMS

JOB NO.: 2020.005

DATE: 11/22/20

DRAWN: ARCH

CHECK: EY / RB

SCALE: 1/8" = 1'-0"

SHEET NO.

GN1.2





- 3. WHITE REFLECTIVE ROOF
- 5. WATER SAVING PLUMBING
- 8. AUTOMATIC DOOR OPENERS

REV. / ISSUE DATE DESCRIPTION ISSUE FOR APPROVAL REISSUE FOR APPROVAL

VICINITY MAP







144 FRESH PONDS ROAD EAST BRUNSWICK, NJ 08816 732.713.2627

ALL DIMENSIONS MUST BE VERIFIED BY THE CONTRACTOR. NOTIFY STUDIO B ARCHITECTURE OF ANY CONFLICTS, ERRORS, AMBIGUITIES OR DISCREPANCIES IN THE CONTRACT DRAWINGS OR SPECIFICATIONS BEFORE PROCEEDING WITH CONSTRUCTION. ALL DIMENSIONS SHALL BE AS NOTED IN WORDS OR NUMBERS ON THE CONTRACT DRAWINGS. DO NOT SCALE THE DRAWINGS TO DETERMINE DIMENSIONS. THESE CONTRACT DRAWINGS CONTAIN DATA INTENDED SPECIFICALLY FOR THE NOTED PROJECT AND CLIENT. THEY ARE NOT INTENDED FOR USE ON EXTENSIONS OF THIS PROJECT OR FOR REUSE ON ANY OTHER PROJECT. THE COPYING AND/OR MODIFICATION OF THIS DOCUMENT OR ANY PORTION THEREOF WITHOUT THE WRITTEN PERMISSION OF STUDIO B, PC. IS PROHIBITED. UNLESS THESE DRAWINGS ARE SPECIFICALLY DESIGNATED AS "CONSTRUC THESE DRAWNINGS SHALL NOT BE USED FOR CONSTRUCTION OR IMPROVEMENTS DEPICTED HEREIN, CONTRACTORS SHALL NOTIFY THE DESIGN ENGINEER TO OBTAIN CONSTRUCTION DOCUMENTS. COPYRIGHT 2021 STUDIO B ARCHITECTURE - ALL RIGHTS RESERVED.

Robert Blakeman
Registered Architect - New Jersey
Licence No. 07026

DR. OMOBOLA OJI

PROJECT

PROPOSED 3-STORY MIXED-USE BUILDING

LOT 20, BLOCK 85, 29 PEARL STREET, NORTH PLAINFIELD, NEW JERSEY

SHEET NAME

3D VIEW

SHEET NO.

JOB NO.: 2020.005 CHECK:

BUILDING CODE INFORMATION

SUMMARY OF ZONING & CODE DATA

The following federal, state, and municipal regulations are applicable to this Project:

North Painfield - Borough Ordinance

New Jersey Uniform Construction Code (N.J.A.C. 5:23), incorporating with amendments the following Subcodes:

- a. Building Subcode: International Building Code-New Jersey Edition/2018 of the International Code Council, Inc.
 b. Plumbing Subcode: National Standard Plumbing Code/2018, NJ Ed. of the National Association of Plumbing-Heating-Cooling Contractors.
- c. Electrical Subcode: National Electric Code (NFPA 70)/2017 of the National Fire Protection Association (NFPA).
- Energy Subcode: International Energy Conservation Code 2018 of the International Code Council, Inc. and ASHRAE 90.1-2016 of the American Society of Heating, Refrigerating and Air-Conditioning Engineers, Inc.
- e. Mechanical Subcode: International Mechanical Code/2018
- f. Fuel Gas Subcode: International Fuel Gas Code/2018
 g. Barrier-Free Subcode: (Chapter 11 of IBC/2018 & NJAC 5:23-7) ICC/ANSI A117.1-2009
- h. Elevator Subcode (NJAC 5:23-12): American Society of Mechanical Engineers (ASME)zf

Accessibility Guidelines of the Americans with Disabilities Act (ADAAG).

INTERNATIONAL BUILDING CODE NEW JERSEY EDITION 2018

1. BUILDING CONSTRUCTION CLASSIFICATION = V-B

2. USE GROUP R-2 RESIDENTIAL (2ND FLOOR & 3RD FLOOR) = PRIMARY SEPARATED USE B BUSINESS (1ST FLOOR) = SECONDARY SEPARATED USE SEPARATED MIXED USE

3. MAXIMUM TRAVEL DISTANCE (SPRINKLERED BUILDING) = 250' USE GROUP R-2 300' USE GROUP B

4. ENTIRE BUILDING SHALL BE SPRINKLERED IN ACCORDANCE WITH ALL STATE AND LOCAL CODES HAVING JURISDICTION, THE LATEST NFPA 13 REQUIREMENTS

5. ALL EGRESS DOORWAYS COMPLY WITH CHAPTER 10 OF INTERNATIONAL BUILDING CODE NJ 2018 EDITION

6. NUMBER OF EXITS

SPACE WITH ONE EXIT/STAIR (USE GROUP R-2), 2ND FLOOR & 3RD FLOOR =125' MAX TRAVEL ALLOWED (FULLY SPRINKLERED) =82'-0" MAX TRAVEL PROVIDED

(USE GROUP B), 1ST FLOOR = 5 EXITS PROVIDED

7. MAXIMUM OCCUPANCY CALCULATION

USE GROUP B = FIRST FLOOR
USE GROUP R2 = 2ND FLOOR
USE GROUP R2 = 3RD FLOOR
USE GROUP R2 = 3RD FLOOR
2,791 SF / 150 = 18 MAXIMUM OCCUPANTS
2,225 NSF / 200 = 12 MAXIMUM OCCUPANTS

CODE DATA

PROPOSED 3-STORY MIXED-USE BUILDING

NEW 3-STORY MIXED-USE BUILDING

NORTH PLAINFIELD BOROUGH ORDINANCE

22-108 ZONE B-1 BUSINESS USE

LOT AREA:

APARTMENT BUILDING WITH GROUND FLOOR OFFICE PER 22-108.1.c

9,248.32 SQ. FT.

BUILDING AREA: TOTAL = 8,689 SF

TOTAL = 8,689 SFFIRST FLOOR = 2,791 SF

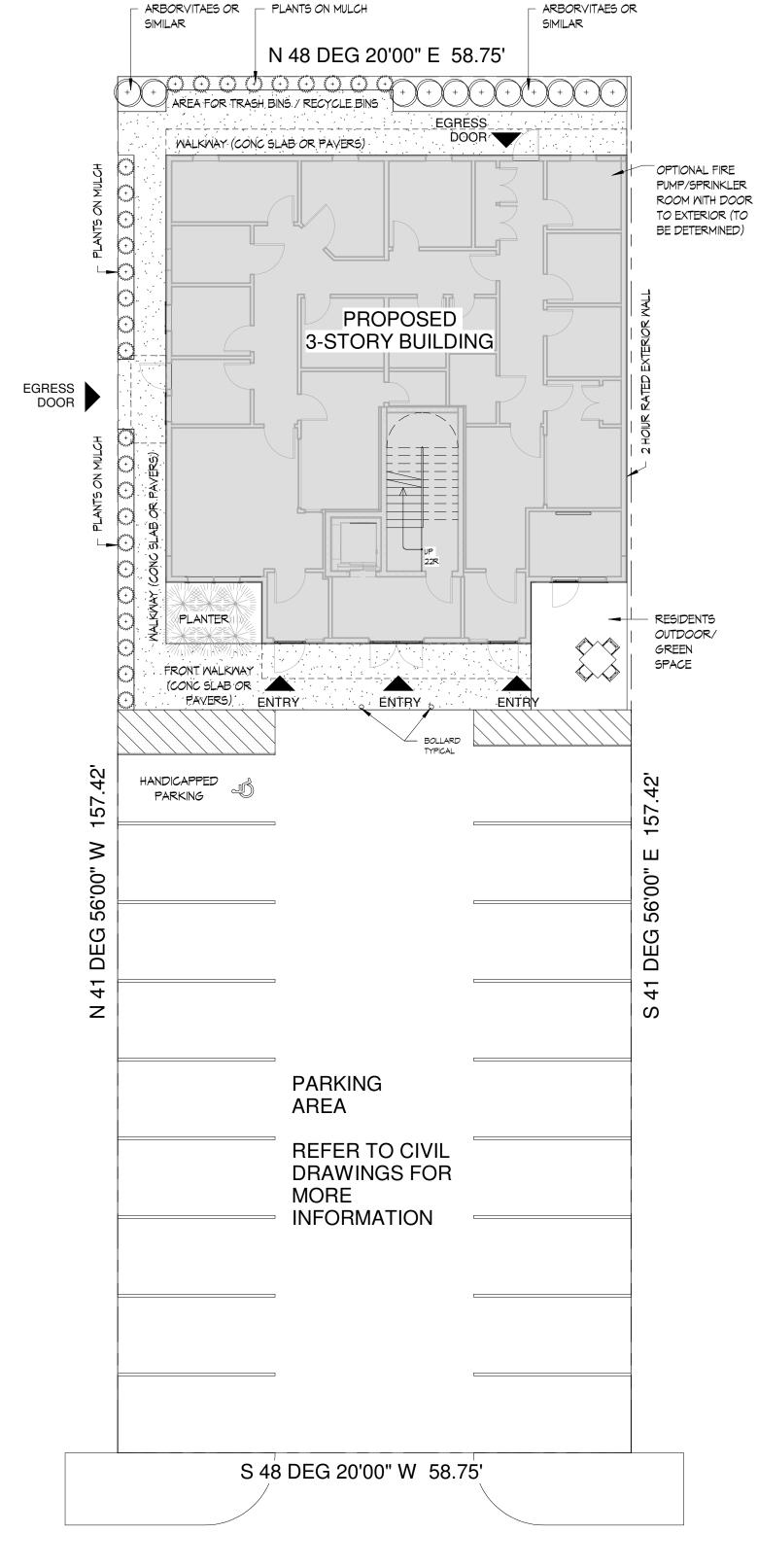
SECOND FLOOR = 2,949 SF THIRD FLOOR = 2,949 SF

BUILDING HEIGHT: 50'-0" ALLOWED 37'-10" PROVIDED (COMPLIES)

SETBACKS: REFER TO CIVIL DRAWINGS

OFF STREET PARKING: REFER TO CIVIL DRAWINGS

ELEVATOR SERVICE REQUIRED 1 ELEVATOR PROVIDED



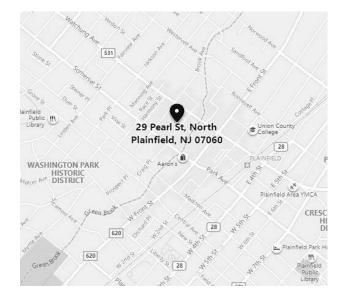
PEARL STREET

1 ARCHITECTURAL SITE PLAN
3/32" = 1'-0"

REV. / ISSUE DATE DESCRIPTION

01/15/21 ISSUE FOR APPROVAL REISSUE FOR APPROVAL

VICINITY MAP







144 FRESH PONDS ROAD EAST BRUNSWICK, NJ 08816 732.713.2627

ALL DIMENSIONS MUST BE VERIFIED BY THE CONTRACTOR. NOTIFY STUDIO B ARCHITECTURE OF ANY CONFLICTS, ERRORS, AMBIGUITIES OR DISCREPANCIES IN THE CONTRACT DRAWINGS OR SPECIFICATIONS BEFORE PROCEEDING WITH CONSTRUCTION.

ALL DIMENSIONS SHALL BE AS NOTED IN WORDS OR NUMBERS ON THE CONTRACT DRAWINGS. DO NOT SCALE THE DRAWINGS TO DETERMINE DIMENSIONS.


THESE CONTRACT DRAWINGS CONTAIN DATA INTENDED SPECIFICALLY FOR THE NOTED PROJECT AND CLIENT. THEY ARE NOT INTENDED FOR USE ON EXTENSIONS OF THIS PROJECT OR FOR REUSE ON ANY OTHER PROJECT.

THE COPYING AND/OR MODIFICATION OF THIS DOCUMENT OR ANY PORTION THEREOF WITHOUT THE WRITTEN PERMISSION OF STUDIO B, PC. IS PROHIBITED.

UNLESS THESE DRAWINGS ARE SPECIFICALLY DESIGNATED AS "CONSTRUCTION ISSUE", THESE DRAWINGS SHALL NOT BE USED FOR CONSTRUCTION OR IMPROVEMENTS DEPICTED HEREIN, CONTRACTORS SHALL NOTIFY THE DESIGN ENGINEER TO OBTAIN CONSTRUCTION DOCUMENTS.

COPYRIGHT 2021 STUDIO B ARCHITECTURE - ALL RIGHTS RESERVED.

Robert Blakeman
Registered Architect - New Jersey



CLIENT

DR. OMOBOLA OJI

PROJECT

PROPOSED 3-STORY MIXED-USE BUILDING

LOT 20, BLOCK 85, 29 PEARL STREET, NORTH PLAINFIELD, NEW JERSEY

SHEET NAME

ARCHITECTURAL SITE PLAN & CODE DATA

JOB NO.: 2020.005

DATE: 11/22/20

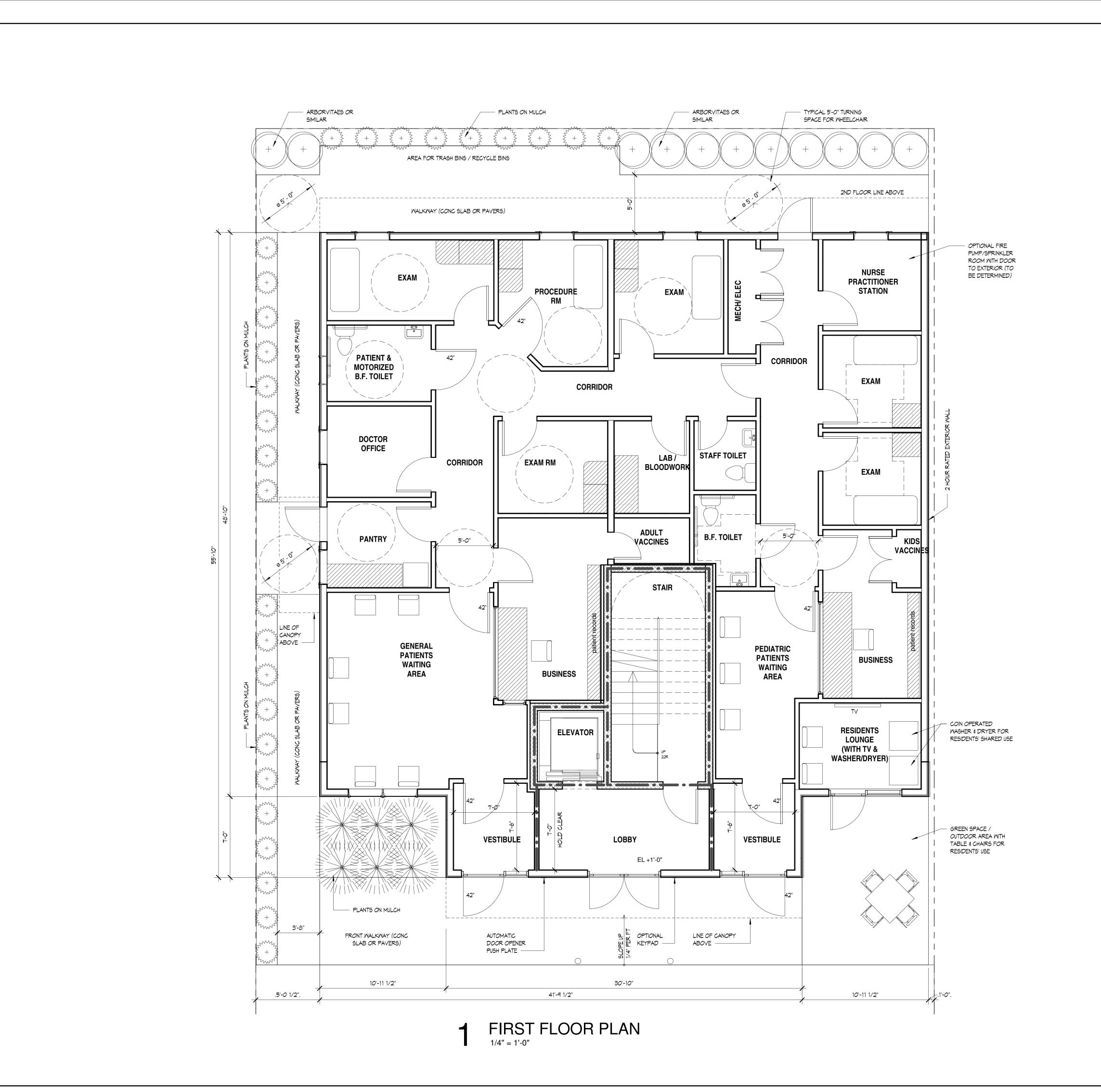
DRAWN: ARCH

CHECK: EY / RB

SCALE: As indicated

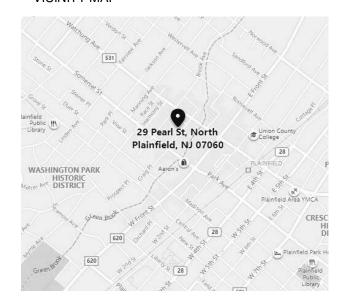
SHEET NO.

A0.01



ISSUE DATE DESCRIPTION ISSUE FOR APPROVAL REISSUE FOR APPROVAL 07/08/21

VICINITY MAP








144 FRESH PONDS ROAD EAST BRUNSWICK, NJ 08816

732.713.2627

ALL DIMENSIONS MUST BE VERIFIED BY THE CONTRACTOR. NOTIFY STUDIO B ARCHITECTURE OF ANY CONFLICTS, ERRORS, AMBIGUITIES OR DISCREPANCIES IN THE CONTRACT DRAWINGS OR SPECIFICATIONS BEFORE PROCEEDING WITH CONSTRUCTION. ALL DIMENSIONS SHALL BE AS NOTED IN WORDS OR NUMBERS ON THE CONTRACT DRAWINGS. DO NOT SCALE THE DRAWINGS TO DETERMINE DIMENSIONS. THESE CONTRACT DRAWINGS CONTAIN DATA INTENDED SPECIFICALLY FOR THE NOTED PROJECT AND CLIENT. THEY ARE NOT INTENDED FOR USE ON EXTENSIONS OF THIS PROJECT OR FOR REUSE ON ANY OTHER PROJECT. THE COPYING AND/OR MODIFICATION OF THIS DOCUMENT OR ANY PORTION THEREOF WITHOUT THE WRITTEN PERMISSION OF STUDIO B, PC. IS PROHIBITED. UNLESS THESE DRAWINGS ARE SPECIFICALLY DESIGNATED AS "CONSTRUCTION ISSUE", THESE DRAWINGS SHALL NOT BE USED FOR CONSTRUCTION OR IMPROVEMENTS DEPICTED HEREIN, CONTRACTORS SHALL NOTIFY THE DESIGN ENGINEER TO OBTAIN CONSTRUCTION DOCUMENTS.

Robert Blakeman Registered Architect - New Jersey Licence No. 07026

COPYRIGHT 2021 STUDIO B ARCHITECTURE - ALL RIGHTS RESERVED.



CLIENT

DR. OMOBOLA OJI

PROJECT

PROPOSED 3-STORY MIXED-USE BUILDING

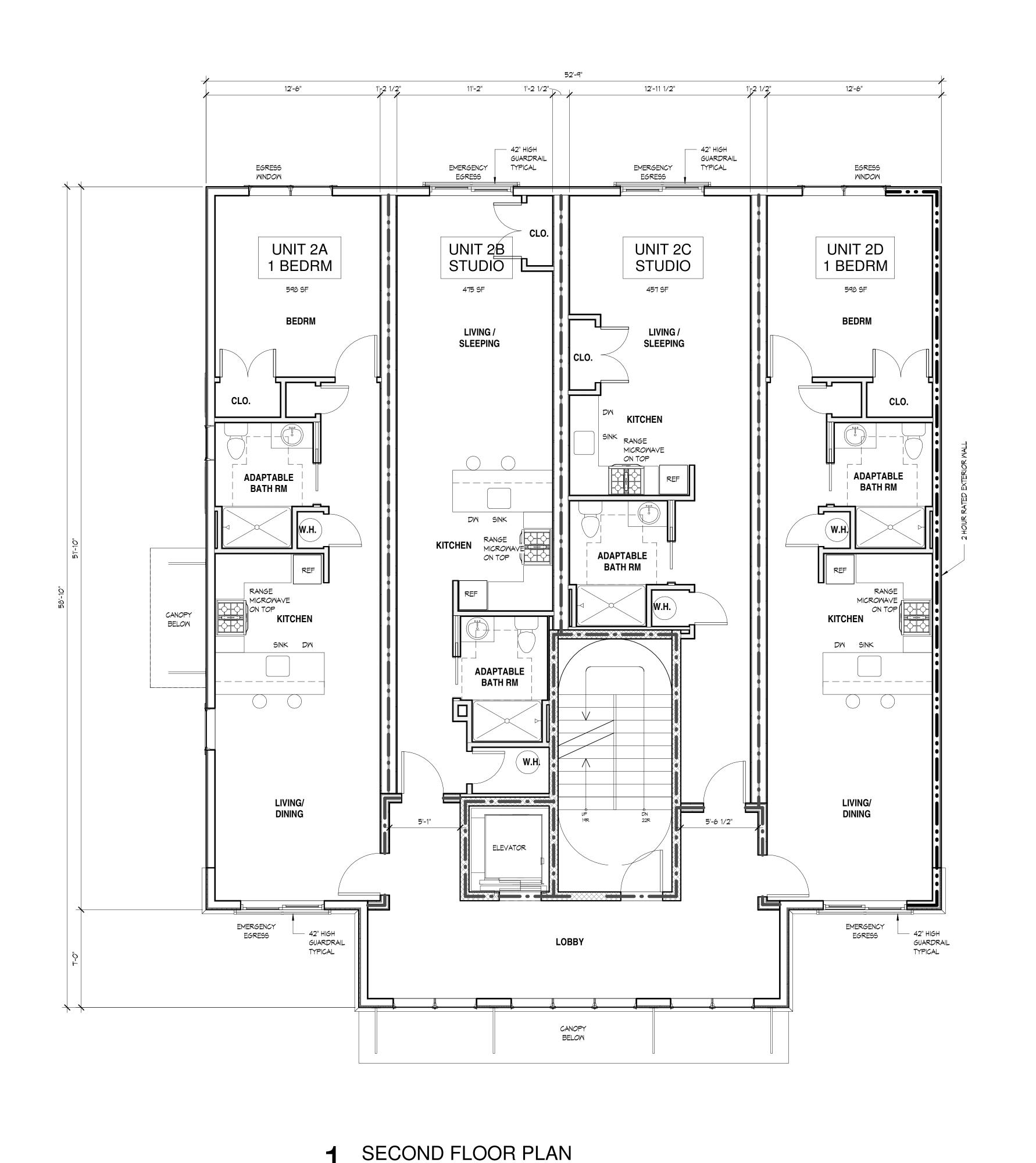
LOT 20, BLOCK 85, 29 PEARL STREET, NORTH PLAINFIELD, NEW JERSEY

SHEET NAME

FIRST FLOOR PLAN

JOB NO.: 2020.005 11/22/20 ARCH DRAWN: CHECK: EY/RB SCALE: 1/4" = 1'-0"

SHEET NO.



1/4" = 1'-0"

GENERAL NOTES:

2 HOUR RATED FIREWALL CONSTRUCTION (WEST EXTERIOR WALL ONLY) PER U.L. DESIGN NO. W408

2 LAYERS TYPE-X GYPSUM BOARD. (INTERIOR SIDE) 2X6 MOOD STUDS R-21 (TOTAL) INSULATION 2 LAYERS TYPE-X GYPSUM BOARD (EXTERIOR) AIR/WATER BARRIER HARDIE PLANKS SIDING EXTERIOR FINISH

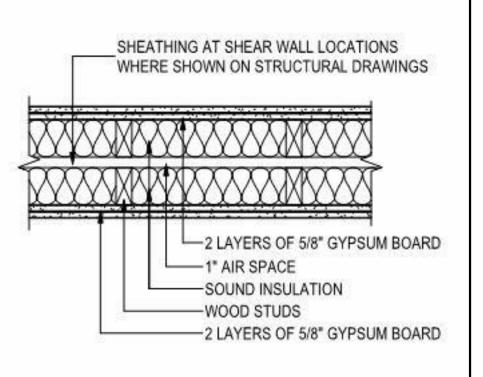
NON-RATED EXTERIOR WALL

1 LAYER 5/8" THK GYPSUM BOARD. (INTERIOR SIDE) 2X6 MOOD STUDS R-21 (TOTAL) INSULATION 1 LAYER EXTERIOR SHEATHING (EXTERIOR) AIR/WATER BARRIER

HARDIE PLANKS SIDING EXTERIOR FINISH (NORTH/WEST

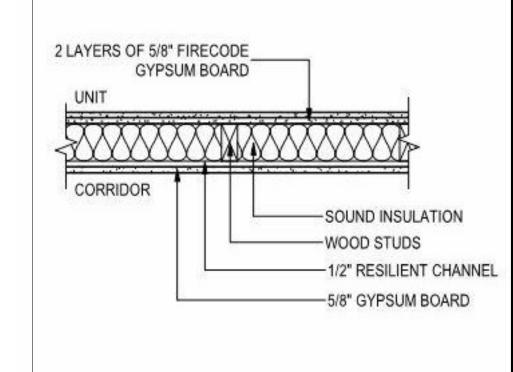
THIN BRICK VENEER SYSTEM (SOUTH WALL - 1ST FLOOR) E.I.F.S. WALL SYSTEM (SOUTH WALL - 2ND/3RD FLOORS)

1 HOUR RATED UNIT DEMISING PARTITION



1 HOUR RATED WALL UL DESIGN - U341 STC 63 MIN.

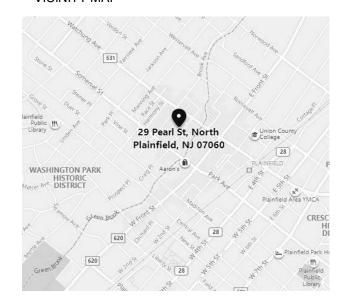
1 HOUR RATED CORRIDOR WALL



1 HOUR RATED WALL UL DESIGN U311 STC 50 - 54

DESCRIPTION ISSUE DATE ISSUE FOR APPROVAL REISSUE FOR APPROVAL

VICINITY MAP








Studio b IIc 144 FRESH PONDS ROAD EAST BRUNSWICK, NJ 08816 732.713.2627

ALL DIMENSIONS MUST BE VERIFIED BY THE CONTRACTOR. NOTIFY STUDIO B ARCHITECTURE OF ANY CONFLICTS, ERRORS, AMBIGUITIES OR DISCREPANCIES IN THE CONTRACT DRAWINGS OR SPECIFICATIONS BEFORE PROCEEDING WITH CONSTRUCTION. ALL DIMENSIONS SHALL BE AS NOTED IN WORDS OR NUMBERS ON THE CONTRACT DRAWINGS. DO NOT SCALE THE DRAWINGS TO DETERMINE DIMENSIONS. PROJECT AND CLIENT. THEY ARE NOT INTENDED FOR USE ON EXTENSIONS OF THIS PROJECT OR FOR REUSE ON ANY OTHER PROJECT. THE COPYING AND/OR MODIFICATION OF THIS DOCUMENT OR ANY PORTION THEREOF WITHOUT THE WRITTEN PERMISSION OF STUDIO B, PC. IS PROHIBITED. UNLESS THESE DRAWINGS ARE SPECIFICALLY DESIGNATED AS "CONSTRUCTION ISSUE THESE DRAWINGS SHALL NOT BE USED FOR CONSTRUCTION OR IMPROVEMENTS DEPICTED HEREIN, CONTRACTORS SHALL NOTIFY THE DESIGN ENGINEER TO OBTAIN CONSTRUCTION DOCUMENTS. COPYRIGHT 2021 STUDIO B ARCHITECTURE - ALL RIGHTS RESERVED.

Robert Blakeman Registered Architect - New Jersey Licence No. 07026



DR. OMOBOLA OJI

PROJECT

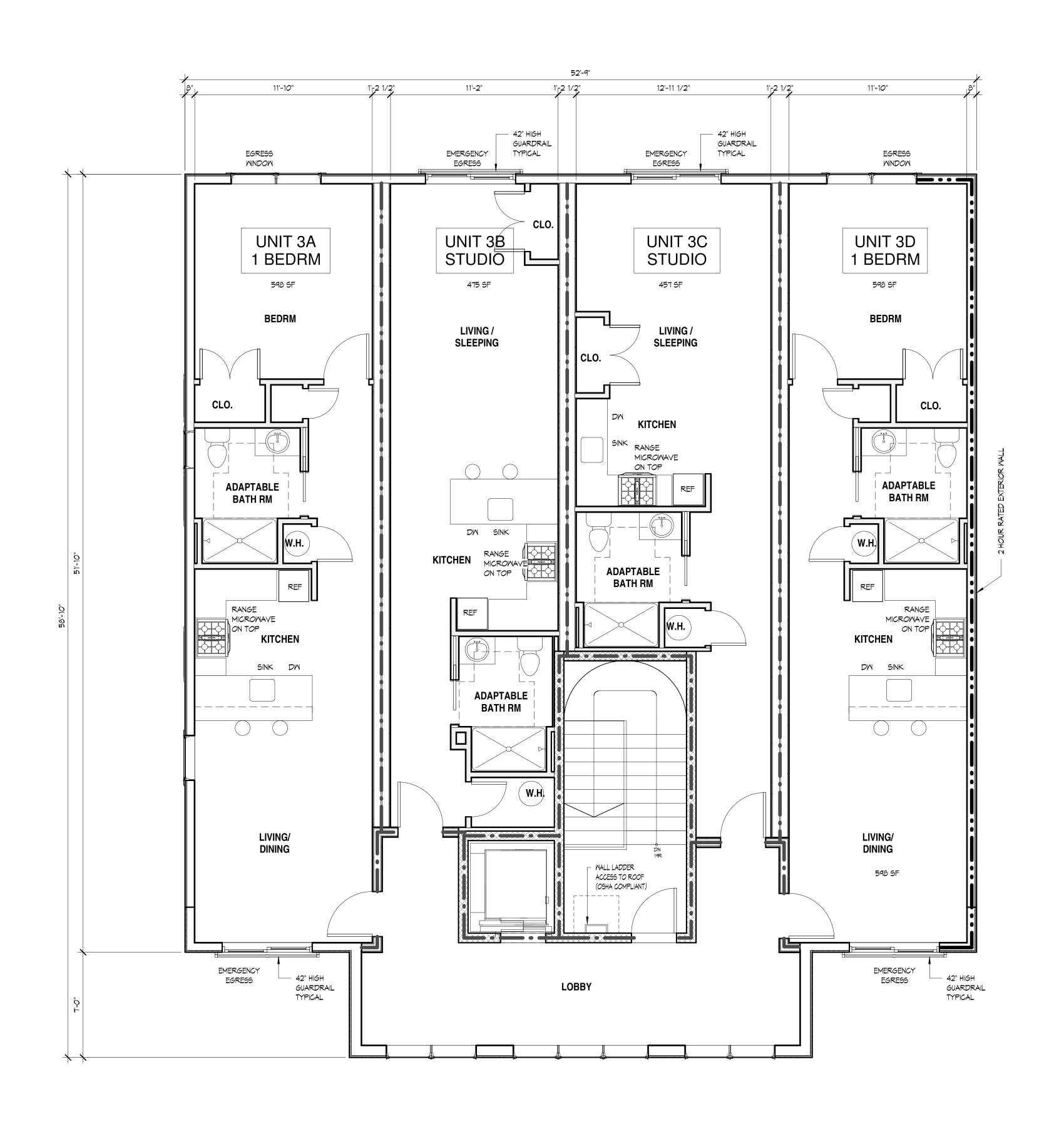
PROPOSED 3-STORY MIXED-USE BUILDING

LOT 20, BLOCK 85, 29 PEARL STREET, NORTH PLAINFIELD, NEW JERSEY

SHEET NAME

SECOND FLOOR PLAN

JOB NO.: 2020.005 11/22/20 DRAWN: ARCH CHECK: EY/RB SCALE: 1/4" = 1'-0" SHEET NO.

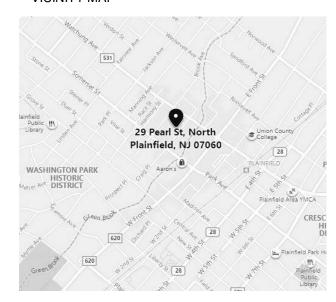


THIRD FLOOR CONSTRUCTION PLAN
1/4" = 1'-0"

REV. / ISSUE DATE DESCRIPTION

01/15/21 ISSUE FOR APPROVAL REISSUE FOR APPROVAL

VICINITY MAP







144 FRESH PONDS ROAD EAST BRUNSWICK, NJ 08816 732.713.2627

ALL DIMENSIONS MUST BE VERIFIED BY THE CONTRACTOR. NOTIFY STUDIO B ARCHITECTURE OF ANY CONFLICTS, ERRORS, AMBIGUITIES OR DISCREPANCIES IN THE CONTRACT DRAWINGS OR SPECIFICATIONS BEFORE PROCEEDING WITH CONSTRUCTION.

ALL DIMENSIONS SHALL BE AS NOTED IN WORDS OR NUMBERS ON THE CONTRACT DRAWINGS. DO NOT SCALE THE DRAWINGS TO DETERMINE DIMENSIONS.

THESE CONTRACT DRAWINGS CONTAIN DATA INTENDED SPECIFICALLY FOR THE NOTED PROJECT AND CLIENT. THEY ARE NOT INTENDED FOR USE ON EXTENSIONS OF THIS PROJECT OR FOR REUSE ON ANY OTHER PROJECT.

THE COPYING AND/OR MODIFICATION OF THIS DOCUMENT OR ANY PORTION THEREOF WITHOUT THE WRITTEN PERMISSION OF STUDIO B, PC. IS PROHIBITED.

UNLESS THESE DRAWINGS ARE SPECIFICALLY DESIGNATED AS "CONSTRUCTION ISSUE", THESE DRAWINGS SHALL NOT BE USED FOR CONSTRUCTION OR IMPROVEMENTS DEPICTED HEREIN, CONTRACTORS SHALL NOTIFY THE DESIGN ENGINEER TO OBTAIN CONSTRUCTION DOCUMENTS.

COPYRIGHT 2021 STUDIO B ARCHITECTURE - ALL RIGHTS RESERVED.

Robert Blakeman
Registered Architect - New Jersey
Licence No. 07026

Licence No. 07026

07/08

SIGNATURE

DA

CLIENT

DR. OMOBOLA OJI

PROJECT

PROPOSED 3-STORY MIXED-USE BUILDING

LOT 20, BLOCK 85, 29 PEARL STREET, NORTH PLAINFIELD, NEW JERSEY

SHEET NAME

THIRD FLOOR PLAN

JOB NO.: 2020.005

DATE: 11/22/20

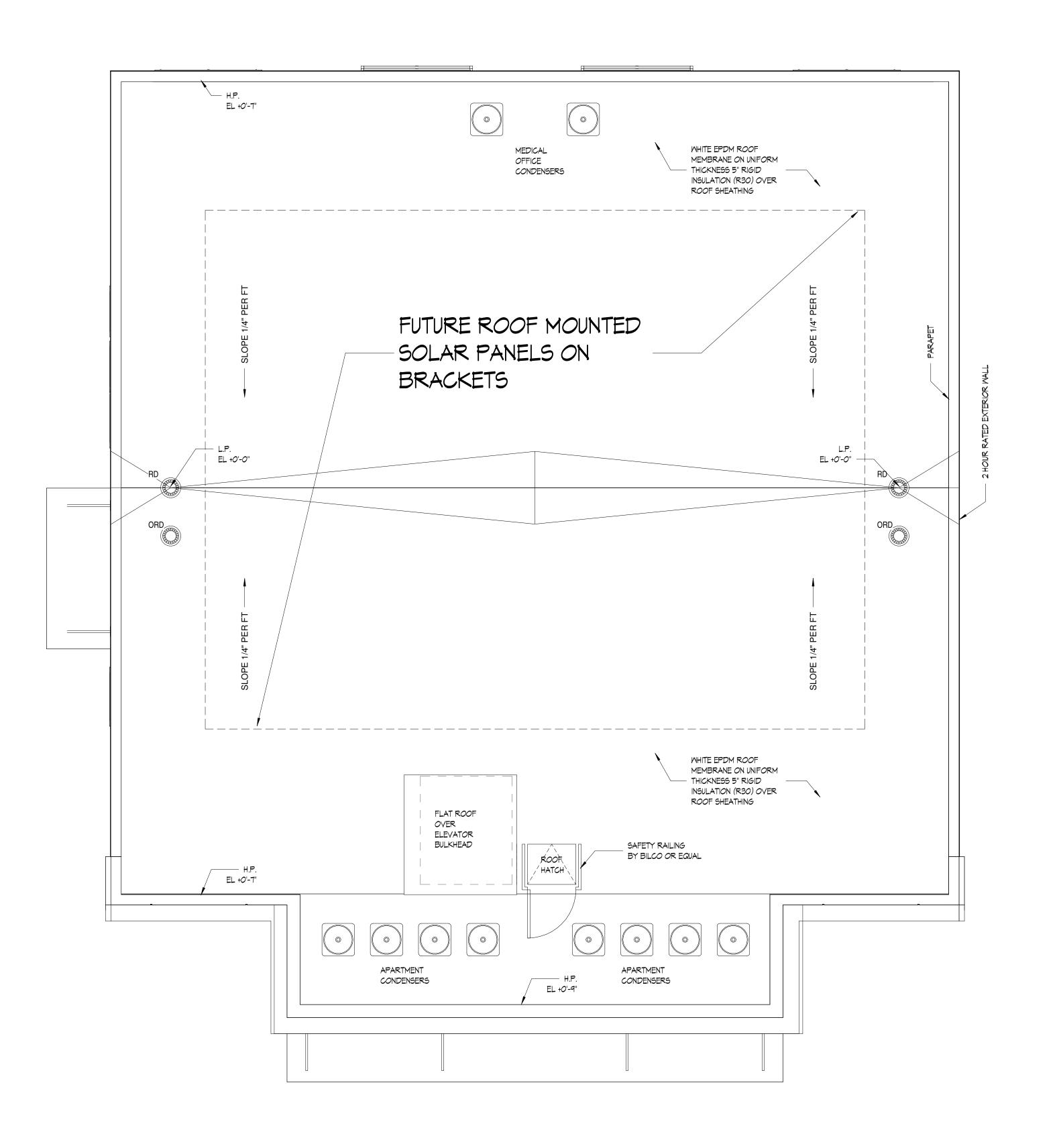
DRAWN: ARCH

CHECK: EY / RB

SCALE: 1/4" = 1'-0"

SHEET NO.

A1.03

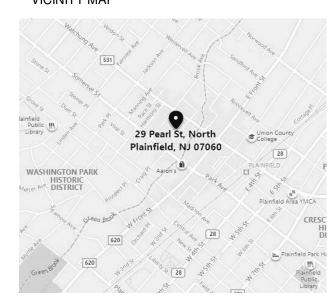


ROOF PLAN
1/4" = 1'-0"

REV. / ISSUE DATE DESCRIPTION

01/15/21 ISSUE FOR APPROVAL REISSUE FOR APPROVAL

VICINITY MAP







144 FRESH PONDS ROAD EAST BRUNSWICK, NJ 08816 732.713.2627

ALL DIMENSIONS MUST BE VERIFIED BY THE CONTRACTOR. NOTIFY STUDIO B ARCHITECTURE OF ANY CONFLICTS, ERRORS, AMBIGUITIES OR DISCREPANCIES IN THE CONTRACT DRAWINGS OR SPECIFICATIONS BEFORE PROCEEDING WITH CONSTRUCTION.

ALL DIMENSIONS SHALL BE AS NOTED IN WORDS OR NUMBERS ON THE CONTRACT DRAWINGS. DO NOT SCALE THE DRAWINGS TO DETERMINE DIMENSIONS.


THESE CONTRACT DRAWINGS CONTAIN DATA INTENDED SPECIFICALLY FOR THE NOTED PROJECT AND CLIENT. THEY ARE NOT INTENDED FOR USE ON EXTENSIONS OF THIS PROJECT OR FOR REUSE ON ANY OTHER PROJECT.

THE COPYING AND/OR MODIFICATION OF THIS DOCUMENT OR ANY PORTION THEREOF WITHOUT THE WRITTEN PERMISSION OF STUDIO B, PC. IS PROHIBITED.

UNLESS THESE DRAWINGS ARE SPECIFICALLY DESIGNATED AS "CONSTRUCTION ISSUE", THESE DRAWINGS SHALL NOT BE USED FOR CONSTRUCTION OR IMPROVEMENTS DEPICTED HEREIN, CONTRACTORS SHALL NOTIFY THE DESIGN ENGINEER TO OBTAIN CONSTRUCTION DOCUMENTS.

COPYRIGHT 2021 STUDIO B ARCHITECTURE - ALL RIGHTS RESERVED.

Robert Blakeman
Registered Architect - New Jersey
Licence No. 07026



CLIENT

DR. OMOBOLA OJI

PROJECT

PROPOSED 3-STORY MIXED-USE BUILDING

LOT 20, BLOCK 85, 29 PEARL STREET, NORTH PLAINFIELD, NEW JERSEY

SHEET NAME

ROOF PLAN

JOB NO.: 2020.005

DATE: 11/22/20

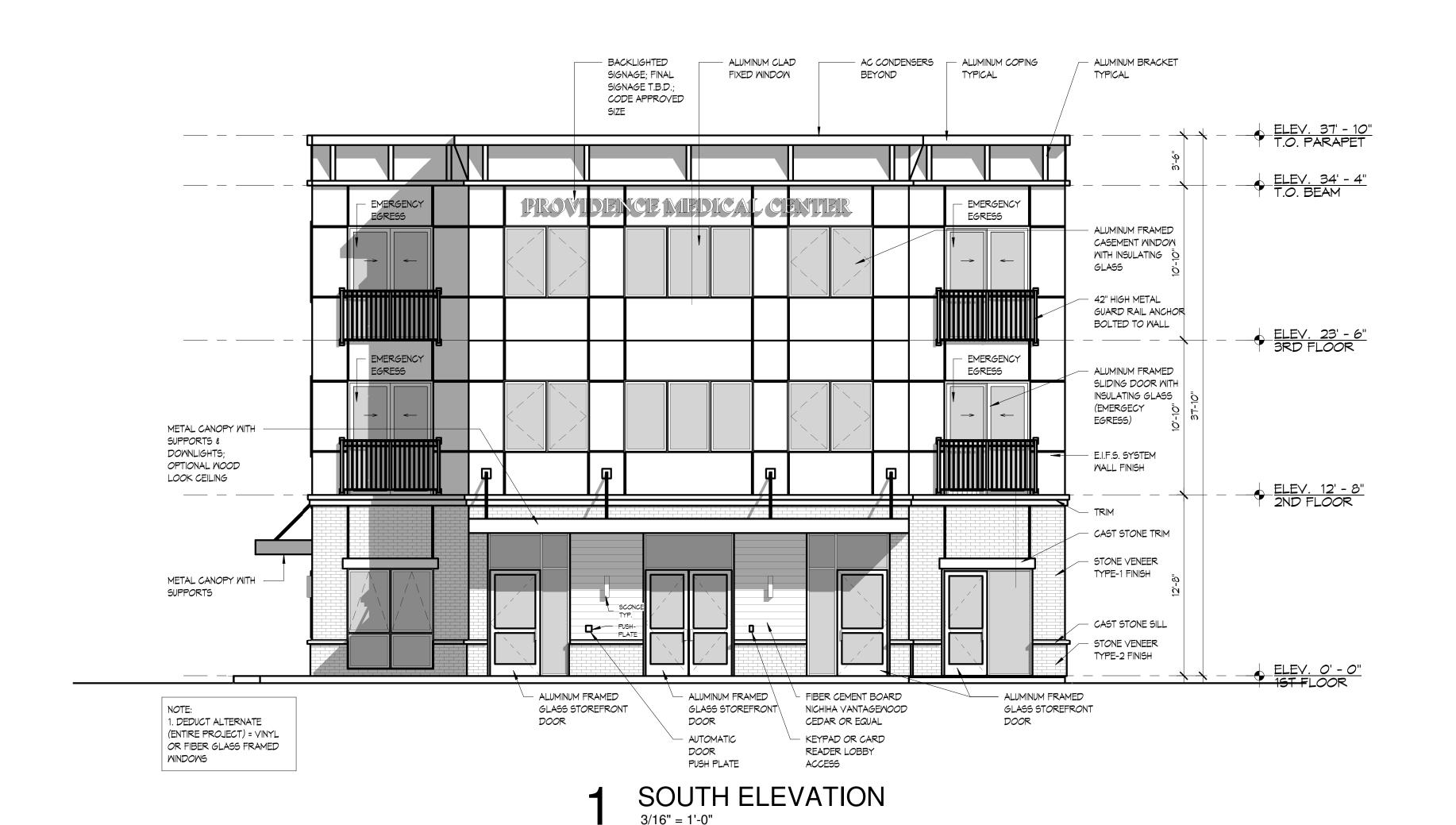
DRAWN: ARCH

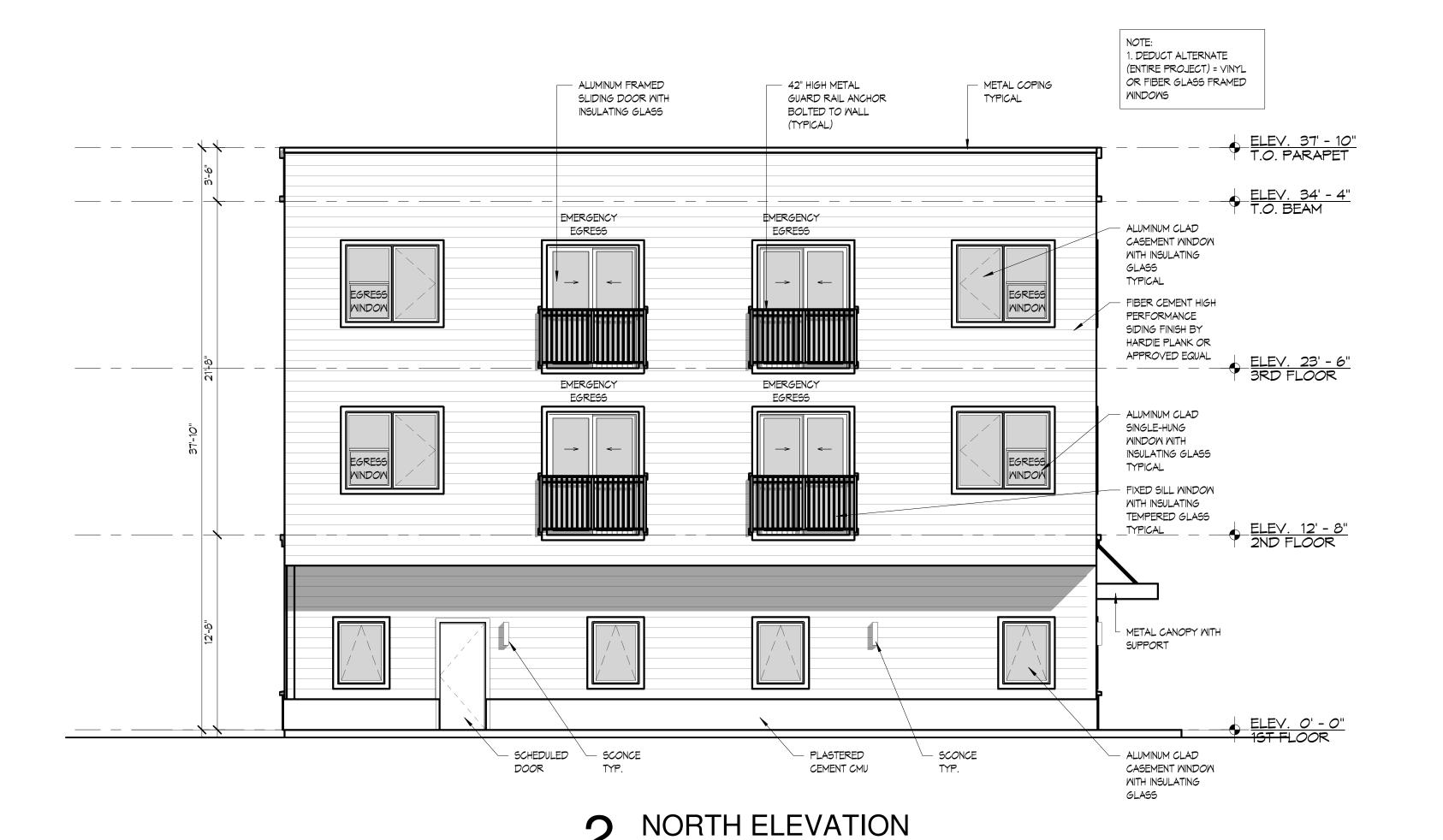
CHECK: EY / RB

SCALE: 1/4" = 1'-0"

SHEET NO.

A1.04





GENERAL NOTES:

1. PROVIDE WINDOW FRAMES IN BLACK COLOR, ENTIRE BUILDING.

2. PROVIDE ALL STOREFRONTS, DOOR FRAMES, & SIDELITES FRAMES IN BLACK COLOR

3. PROVIDE PUSH PLATES AUTOMATIC DOOR OPENER TO UNIT 1A MEDICAL OFFICE VESTIBULE. PUSH PLATE WILL OPEN BOTH 2 VESTIBULE DOORS SIMULTANEOUSLY. PROVIDE PUSH PLATE AT EXTERIOR AND INTERIOR SIDE.

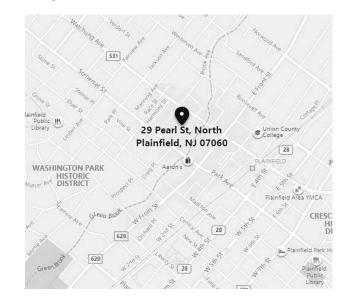
4. EGRESS/RESCUE WINDOW SHALL BE CODE COMPLIANT IN SIZE.

5. STONE VENEER TYPE-1 FINISH SHALL BE TABS II THIN BRICK WALL SYSTEM, BRICK COLOR TYPE 1. WEBSITE: TABSWALLSYSTEMS.COM TEL NO. 616-554-5400

6. STONE VENEER TYPE-2 FINISH SHALL BE TABS II THIN BRICK WALL SYSTEM, BRICK COLOR TYPE 2 WEBSITE: TABSWALLSYSTEMS.COM TEL NO. 616-554-5400 REV. / ISSUE DATE DESCRIPTION

01/15/21 ISSUE FOR APPROVAL REISSUE FOR APPROVAL

VICINITY MAP







144 FRESH PONDS ROAD EAST BRUNSWICK, NJ 08816 732.713.2627

ALL DIMENSIONS MUST BE VERIFIED BY THE CONTRACTOR. NOTIFY STUDIO B ARCHITECTURE OF ANY CONFLICTS, ERRORS, AMBIGUITIES OR DISCREPANCIES IN THE CONTRACT DRAWINGS OR SPECIFICATIONS BEFORE PROCEEDING WITH CONSTRUCTION.


ALL DIMENSIONS SHALL BE AS NOTED IN WORDS OR NUMBERS ON THE CONTRACT DRAWINGS. DO NOT SCALE THE DRAWINGS TO DETERMINE DIMENSIONS.

THESE CONTRACT DRAWINGS CONTAIN DATA INTENDED SPECIFICALLY FOR THE NOTED PROJECT AND CLIENT. THEY ARE NOT INTENDED FOR USE ON EXTENSIONS OF THIS PROJECT OR FOR REUSE ON ANY OTHER PROJECT.

THE COPYING AND/OR MODIFICATION OF THIS DOCUMENT OR ANY PORTION THEREOF WITHOUT THE WRITTEN PERMISSION OF STUDIO B, PC. IS PROHIBITED.

UNLESS THESE DRAWINGS ARE SPECIFICALLY DESIGNATED AS "CONSTRUCTION ISSUE", THESE DRAWINGS SHALL NOT BE USED FOR CONSTRUCTION OR IMPROVEMENTS DEPICTED HEREIN, CONTRACTORS SHALL NOTIFY THE DESIGN ENGINEER TO OBTAIN CONSTRUCTION DOCUMENTS.

Robert Blakeman
Registered Architect - New Jersey



CLIENT

DR. OMOBOLA OJI

PROJECT

PROPOSED 3-STORY MIXED-USE BUILDING

LOT 20, BLOCK 85, 29 PEARL STREET, NORTH PLAINFIELD, NEW JERSEY

SHEET NAME

NORTH & SOUTH ELEVATIONS

JOB NO.: 2020.005

DATE: 11/22/20

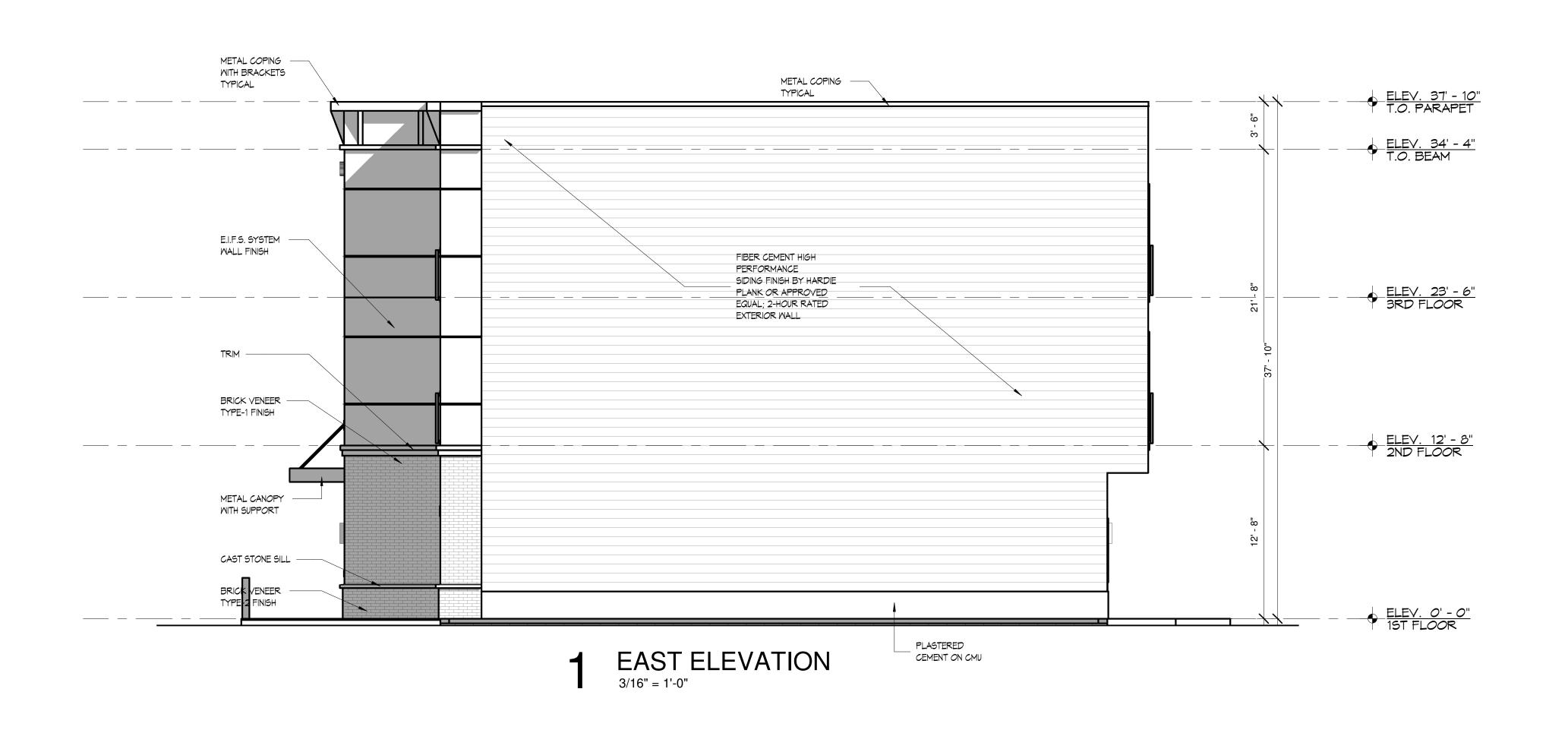
DRAWN: ARCH

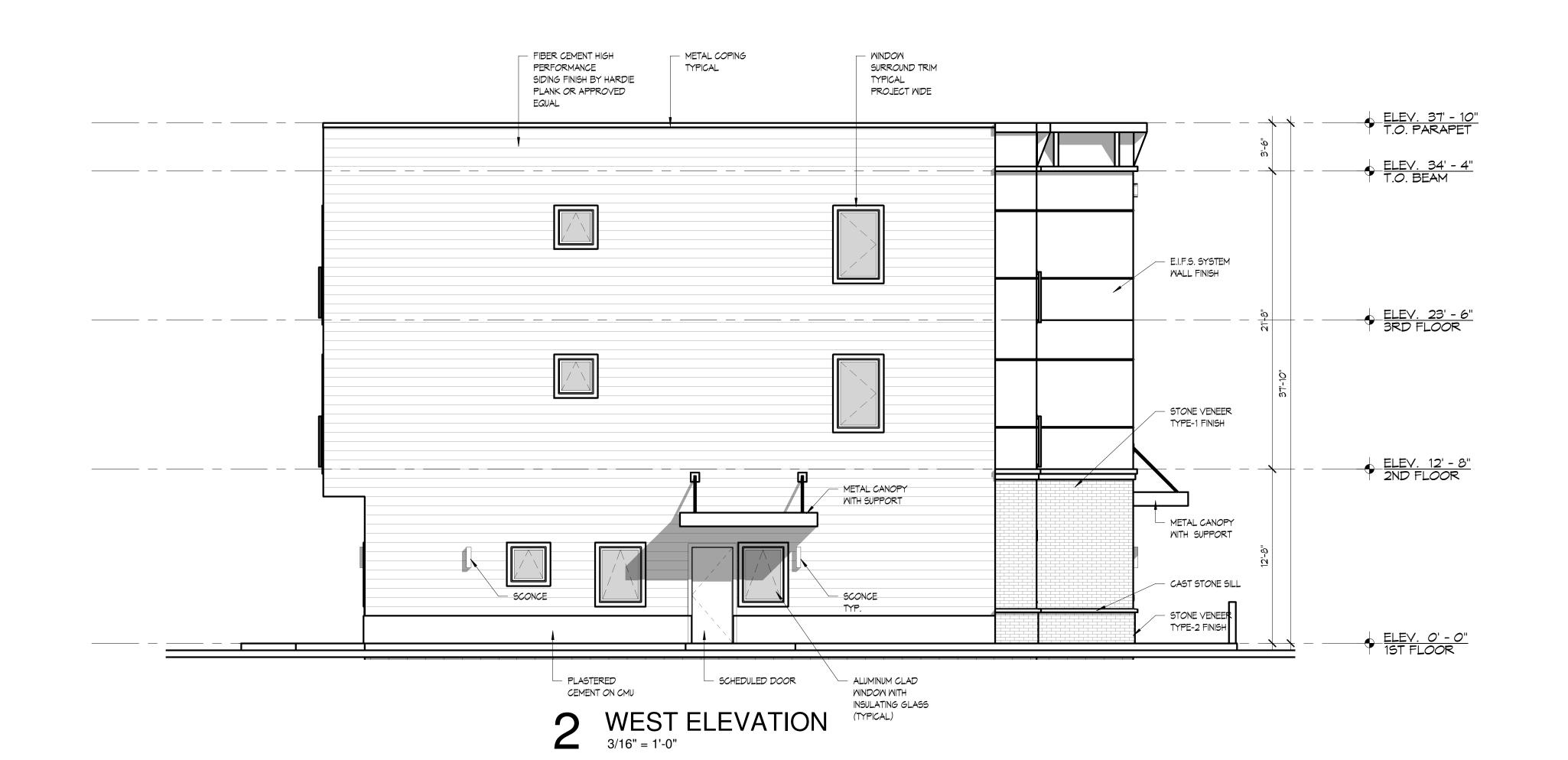
CHECK: EY / RB


SCALE: 3/16" = 1'-0"

SHEET NO.

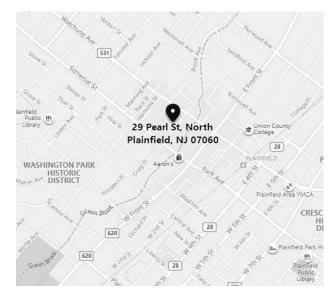
A2.01







VICINITY MAP







144 FRESH PONDS ROAD EAST BRUNSWICK, NJ 08816 732.713.2627

ALL DIMENSIONS MUST BE VERIFIED BY THE CONTRACTOR. NOTIFY STUDIO B ARCHITECTURE OF ANY CONFLICTS, ERRORS, AMBIGUITIES OR DISCREPANCIES IN THE CONTRACT DRAWINGS OR SPECIFICATIONS BEFORE PROCEEDING WITH CONSTRUCTION.

ALL DIMENSIONS SHALL BE AS NOTED IN WORDS OR NUMBERS ON THE CONTRACT DRAWINGS. DO NOT SCALE THE DRAWINGS TO DETERMINE DIMENSIONS.

THESE CONTRACT DRAWINGS CONTAIN DATA INTENDED SPECIFICALLY FOR THE NOTED PROJECT AND CLIENT. THEY ARE NOT INTENDED FOR USE ON EXTENSIONS OF THIS PROJECT OR FOR REUSE ON ANY OTHER PROJECT.

THE COPYING AND/OR MODIFICATION OF THIS DOCUMENT OR ANY PORTION THEREOF WITHOUT THE WRITTEN PERMISSION OF STUDIO B, PC. IS PROHIBITED.

UNLESS THESE DRAWINGS ARE SPECIFICALLY DESIGNATED AS "CONSTRUCTION ISSUE", THESE DRAWINGS SHALL NOT BE USED FOR CONSTRUCTION OR IMPROVEMENTS DEPICTED HEREIN, CONTRACTORS SHALL NOTIFY THE DESIGN ENGINEER TO OBTAIN CONSTRUCTION DOCUMENTS.

Robert Blakeman
Registered Architect - New Jersey
Licence No. 07026

SIGNATURE DA

CLIENT

DR. OMOBOLA OJI

PROJECT

PROPOSED 3-STORY MIXED-USE BUILDING

LOT 20, BLOCK 85, 29 PEARL STREET, NORTH PLAINFIELD, NEW JERSEY

SHEET NAME

EAST & WEST ELEVATIONS

JOB NO.: 2020.005

DATE: 11/22/20

DRAWN: ARCH

CHECK: EY / RB

SCALE: 3/16" = 1'-0"

SHEET NO.

A2.02